Raspberry Pi Mounting Hole Template (A4)

These templates can be printed onto paper and used as a guide for drilling holes in plastic cases or wooden panels.

Double check the calibration square below to check the printout is the correct size.

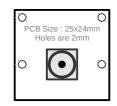
Take care with power tools!




This calibration Square should be 30x30mm

Measure before drilling!


Raspberry Pi Camera Module Mounting Hole Template http://www.raspberrypi-spy.co.uk





This calibration Square should be 30x30mm

Measure before drilling!





The original template can be found on http://bit.ly/piholes

"Raspberry Pi" is a registered trademark of the Raspberry Pi Foundation.